

[ EARNINGS PRESENTATION ] [Q4-FY20/ FY20]

FUELLING FUTURE GROWTH





### **Executive Summary**



#### **Company Overview**

- BCL is a part of the Mittal Group founded in 1976, by Late Shri D. D. Mittal.
- Under the stewardship of Mr. Rajinder Mittal, the company has now grown into an INR 10,000 Mn business empire.
- The company is a diversified conglomerate in manufacturing and development with business interests spread across a variety of industry verticals namely Edible Oil and Vanaspati, Distillery and Real Estate.
- The market Cap of the company as on 31st March, 2020 was INR 627.16 Mn.

#### Financial Highlights – FY20

INR 9,255 Mn Total Revenue INR 632 Mn EBITDA

INR 258 Mn PAT INR 2,359 Mn Gross Block



#### **EDIBLE OIL & VANASPATI**

Engaged in the business of manufacturing of Vanaspathi, Refined oil, and oil & solvent extraction from seeds and rice.



#### DISTILLERY

Engaged in the business of manufacturing of Extra Neutral Alcohol (ENA) and bottling of liquor in PML and IMFL in Punjab.



#### **REAL ESTATE**

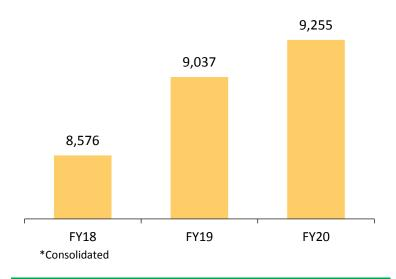
Undertaken two large real estate projects in Bhatinda, Punjab

### Company at A Glance

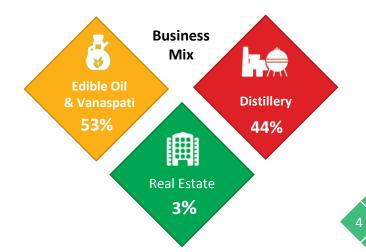
- Founded in 1976, BCL Industries Limited (BCL) is a part of the Mittal Group, founded by Shri D. D. Mittal. Now under the stewardship of Mr. Rajinder Mittal, the company has now grown into an INR 10,000 Mn business empire.
- BCL is one of the largest vertically integrated agro-based edible oil player in India with a gross annual turnover of more than INR 9,000 Mn.
- The company has transformed from a small oil mill to one of the most modern and fully integrated rice and edible oil complexes in India with a processing capacity of 1,020 MT per day.
- The company forayed into the business of distillation of alcohol in the year 2006 in partnership with Pioneer Industries Ltd with manufacturing plant in Pathankot, Punjab.
- The company has a balance sheet size of nearly INR 6,000 Mn with a scalable business model which provides revenue visibility of nearly INR 10,000 Mn post the expansion.



#### Total Revenue\* Growth (INR Mn)



#### **Segmental Revenue Break up - FY20**







## **Key Financial Highlights**



#### **Q4-FY20 Consolidated Financial Performance**

• Total Revenue: INR 2,258 Mn

EBITDA: INR 137 Mn

• **EBITDA Margin:** 6.07%

• Net Profit: INR 35 Mn

• **PAT Margin:** 1.55%

• **Diluted EPS:** INR 1.81 per share

#### **FY20 Consolidated Financial Performance**

Total Revenue: INR 9,255 Mn

EBITDA: INR 632 Mn

• **EBITDA Margin:** 6.83%

• Net Profit: INR 258 Mn

• **PAT Margin:** 2.79%

**Diluted EPS:** INR 13.49 per share





KEY OPERATIONAL HIGHLIGHTS (SEGMENT WISE)

## **Key Operational Highlights**



#### **Edible Oil:**

- Around 70% of the company's demand comes from the institutional buyers who were suffering from an economic slowdown and were effected further due to COVID-19, this resulted in lower demand for the company's bulk packings.
- Due to an increase in home demand for Mustard Seed oil, the company restarted the operations of it's oil mill and solvent extraction for Mustard Seed oil and is now focusing more on the retail segment for smaller packs.

#### **Real Estate:**

- The real estate segment continues to be a steady contributor of cash flow for the company, recording EBITDA margins of 33.1% in Q4 2019-20 and 32.0% for 2019-20
- In its attempt to reduce the financial burden of the company, BCL has continued to utilize revenues from its real estate sales to liquidate the debts

#### **Distillery:**

- With the start of the second year of The National Policy on Biofuel, BCL Distillery segment continues to be the largest grain based Ethanol supplier in the Nation. The company also successfully diversified into the manufacturing of Hand Sanitizer due to the rise of demand. What started as a CSR initiative soon became a new growth avenue for the company:
- The company had to shut down it's plant on 24/03/20 with the announcement of the lockdown but was able to successfully restart operations on 02/04/20.
- Due to the lockdown and the increase in demand for Hand Sanitizers the company saw good demand for Ethyl Alcohol come in from the pharmaceutical companies who made us for the loss in demand from the potable industry during the lockdown.
- The company successfully launched it's own Hand Sanitizer brand which was well received in the market and will cater to an entirely new market for the company in the coming quarters





**FINANCIAL OVERVIEW** 

# **Quarterly Consolidated Income Statement**



Particulars (INR Mn)	Q4-FY20	Q4-FY19	Y-o-Y	Q3-FY20	Q-o-Q
Total Income*	2,258	2,497	(9.6)%	2,683	(15.8)%
Total Expenses	2,121	2,324	(8.7)%	2,524	(16.0)%
EBITDA	137	173	(20.8)%	159	(13.8)%
EBITDA Margins (%)	6.07%	6.93%	(86) Bps	5.93%	14 Bps
Depreciation	34	28	21.4%	34	NA
Interest	39	48	(18.8)%	34	14.7%
РВТ	64	97	(34.0)%	91	(29.7)%
Tax	29	27	7.4%	7	NA
Profit After tax	35	70	(50.0)%	84	(58.3)%
PAT Margins (%)	1.55%	2.80%	(125) Bps	3.13%	(158) Bps
Other Comprehensive Income	7	10	(30.0)%	-	NA
Total Comprehensive Income	42	80	(47.5)%	84	(50.0)%
Diluted EPS (INR)	1.81	4.07	(55.5)%	4.41	(59.0)%

# **Yearly Consolidated Income Statement**



Particulars (INR Mn)	FY20	FY19	Y-o-Y
Total Income*	9,255	9,037	2.4%
Total Expenses	8,623	8,225	4.8%
EBITDA	632	812	(22.2)%
EBITDA Margins (%)	6.83%	8.99%	(216) Bps
Depreciation	135	108	25.0%
Interest	148	186	(20.4)%
PBT	349	518	(32.6)%
Tax	91	105	(13.3)%
Profit After tax	258	413	(37.5)%
PAT Margins (%)	2.79%	4.57%	(178) Bps
Other Comprehensive Income	8	9	(11.1)%
Total Comprehensive Income	266	422	(37.0)%
Diluted EPS (INR)	13.49	23.99	(43.8)%

### **Historical Consolidated Income Statement**



Particulars (INR Mn)	FY18	FY19	FY20
Total Income*	8,576	9,037	9,255
Total Expenses	8,040	8,225	8,623
EBITDA	536	812	632
EBITDA Margins (%)	6.25%	8.99%	6.83%
Depreciation	106	108	135
Interest	213	186	148
PBT	217	518	349
Tax	39	105	91
Profit After tax	178	413	258
PAT Margins (%)	2.08%	4.57%	2.79%
Other Comprehensive Income	(3)	9	8
Total Comprehensive Income	175	422	266
Diluted EPS (INR)	9.82	23.99	13.49

# Consolidated Balance Sheet (Ind-AS)

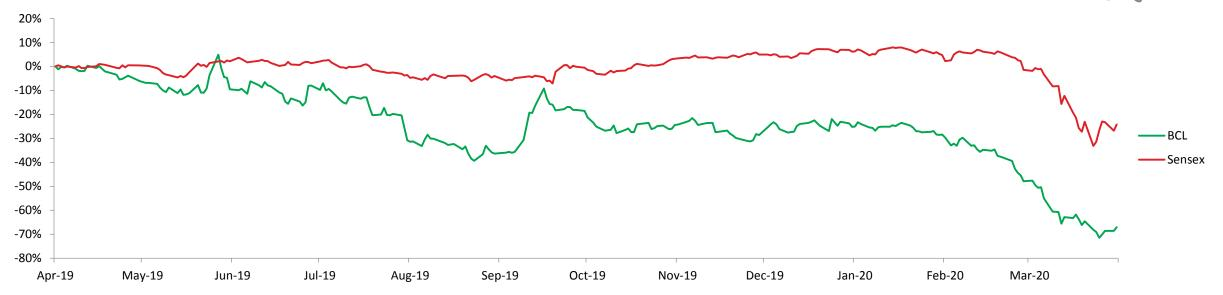


Particulars (INR Mn)	FY19	FY20
ASSETS		
Non-Current Assets		
Property, Plant & Equipment	1,377	1,287
Capital Work in progress	105	192
Goodwill on Consolidation	2	-
Investment Property	5	4
Financial Assets		
Investments	32	43
Long-term Loans and Advances	-	-
Other non-current assets	148	156
Sub Total Non Current Assets	1,669	1,682
Current Assets		
Inventories	2,662	3,327
Financial Assets		
(i)Investments	312	312
(ii)Trade Receivables	616	299
(iii)Cash and Cash Equivalents	136	136
(iv)Loans	-	5
(v) Others	16	-
Other Current Assets	139	181
Assets classified as held for sale	53	53
Sub Total Current Assets	3,934	4,313
TOTAL ASSETS	5,603	5,995

Particulars (INR Mn)	FY19	FY20
EQUITY AND LIABILITIES		
Equity		
Share Capital	174	192
Other Equity	1,655	1,983
Total Equity	1,829	2,175
Non Current Liabilities		
(i)Borrowings	865	652
(ii)Other Financial Liabilities	24	31
Provisions	14	17
Deferred Tax Liabilities (net)	92	128
<b>Sub Total Non Current Liabilities</b>	995	828
Current Liabilities		
(i)Borrowings	1,055	1,123
(ii)Trade Payables	1,520	1,518
(iii)Other Financial Liabilities	45	254
Other current Liabilities	81	37
Provisions	78	60
<b>Sub Total Current Liabilities</b>	2,779	2,992
Sub Total Liabilities	3,774	3,820
TOTAL EQUITY AND LIABILITIES	5,603	5,995

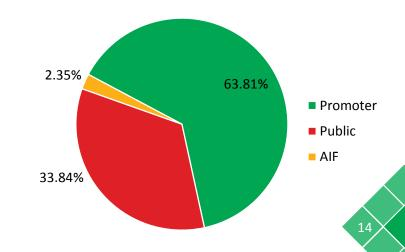
# **Capital Market Data**





Price Data (31st March, 2020)	
Face Value (INR)	10.0
Market Price (INR)	32.75
52 Week H/L (INR)	112.9/27.7
Market Cap (INR Mn)	627.16
Equity Shares Outstanding (Mn)	19.2
1 Year Avg. trading volume ('000)	12.4

### **Current Shareholding Pattern**



### Disclaimer



No representation or warranty, express or implied, is made as to, and no reliance should be placed on, the fairness, accuracy, completeness or correctness of the information or opinions contained in this presentation. Such information and opinions are in all events not current after the date of this presentation. Certain statements made in this presentation may not be based on historical information or facts and may be "forward looking statements" based on the currently held beliefs and assumptions of the management of BCL Industries Limited, which are expressed in good faith and in their opinion reasonable, including those relating to the Company's general business plans and strategy, its future financial condition and growth prospects and future developments in its industry and its competitive and regulatory environment.

Forward-looking statements involve known and unknown risks, uncertainties and other factors, which may cause the actual results, financial condition, performance or achievements of the Company or industry results to differ materially from the results, financial condition, performance or achievements expressed or implied by such forward-looking statements, including future changes or developments in the Company's business, its competitive environment and political, economic, legal and social conditions. Further, past performance is not necessarily indicative of future results. Given these risks, uncertainties and other factors, viewers of this presentation are cautioned not to place undue reliance on these forward-looking statements. The Company disclaims any obligation to update these forward-looking statements to reflect future events or developments.

This presentation is for general information purposes only, without regard to any specific objectives, financial situations or informational needs of any particular person. This presentation does not constitute an offer or invitation to purchase or subscribe for any securities in any jurisdiction, including the United States. No part of it should form the basis of or be relied upon in connection with any investment decision or any contract or commitment to purchase or subscribe for any securities. None of our securities may be offered or sold in the United States, without registration under the U.S. Securities Act of 1933, as amended, or pursuant to an exemption from registration there from.

This presentation is confidential and may not be copied or disseminated, in whole or in part, and in any manner.

#### Valorem Advisors Disclaimer:

Valorem Advisors is an Independent Investor Relations Management Service company. This Presentation has been prepared by Valorem Advisors based on information and data which the Company considers reliable, but Valorem Advisors and the Company makes no representation or warranty, express or implied, whatsoever, and no reliance shall be placed on, the truth, accuracy, completeness, fairness and reasonableness of the contents of this Presentation. This Presentation may not be all inclusive and may not contain all of the information that you may consider material. Any liability in respect of the contents of, or any omission from, this Presentation is expressly excluded. Valorem Advisors also hereby certifies that the directors or employees of Valorem Advisors do not own any stock in personal or company capacity of the Company under review.

For further information please contact our Investor Relations Representatives:



Valorem Advisors Mr. Anuj Sonpal, CEO

Tel: +91-22-49039500

Email: bcl@valoremadvisors.com